

Shock Absorber Hon X-ADV 750 (EU) (S46DR1)



Spare Parts List



SAFETY PRECAUTIONS

▲ Warning!

The shock absorber/front fork/steering damper is an important part of the vehicle and will affect the stability.

▲ Warning!

After installing the Öhlins product, take a test ride at low speed to make sure your vehicle has maintained stability.

▲ Warning!

Some of Öhlins products contain pressurized nitrogen gas (N_2) . Do not open, service or modify pressurized products without proper education (approved Öhlins dealer/distributor) and proper tools.

Note!

Read and ensure you understand the information in this manual and other technical documents provided by Öhlins, before you use the product.

Note!

Öhlins Racing AB can not be held responsible for any damage to the shock absorber/front fork/steering damper, vehicle, other property or injury to persons, if the instructions for mounting, usage and maintenance are not obeyed.

∆ Warning!

If the suspension makes an abnormal noise, or the function is irregular, or if you notice any leakage from the product, stop the vehicle immediately and return the product to an Öhlins Service Centre.

∆ Warning!

The product warranty shall only apply if the product has been operated and maintained in accordance with recommendations in this manual. If you have any questions regarding usage, service, inspection and/or maintenance contact Öhlins.

Note!

When working with the Öhlins product, read the Vehicle Service Manual.

A Warning!

This product was developed and designed exclusively for a specific vehicle model and shall only be installed on the intended vehicle model in its original condition as delivered from the vehicle manufacturer.

Contents

Figure 1 - Body assy3
Figure 2 - Dividing assy+Damping assy4
Figure 3 - Seal head assy5
Figure 4 - Spring assy6
Figure 5 - Shaft assy7

SAFETY SYMBOLS

In this manual, mounting instructions and other technical documents, important information concerning safety is distinguished by the following symbols:

⚠

The Safety Alert Symbol means: Warning! Your safety is involved.

A Warning!

The Warning Symbol means: Failure to follow warning instructions can result in severe or fatal injury to anyone working with, inspecting or using the shock absorber, or to bystanders.

Caution!

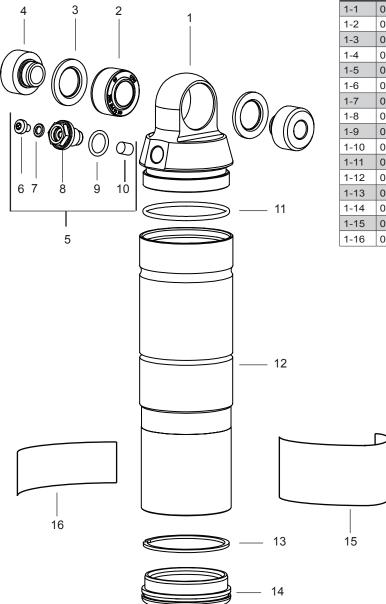
The Caution Symbol means: Special precautions must be taken to avoid damage to the shock absorber.

Note!

The Note Symbol indicates information that is important regarding procedures.

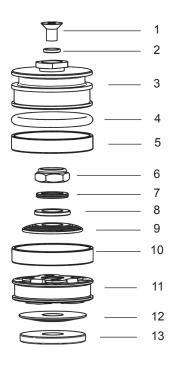
© Öhlins Racing AB. All rights reserved. Any reprinting or unauthorized use without the written permission of Öhlins Racing AB is prohibited.

Figure 1 - Body assy



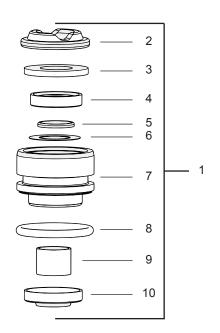
Pos	Part No	Pcs	Description	Notes
1-1	01270-02	1	Cylinder head	
1-2	00536-13	1	Ball joint dia	
1-3	00534-01	2	Seal ball joint	
1-4	01218-24	2	Spacer,	
1-5	00603-83	1	Valve assy	
1-6	01050-01	1	Screw	
1-7	00338-59	1	O-ring 4.5x1.5	
1-8	00605-03	1	Valve	
1-9	00338-07	1	O-ring 10.82x1.78	
1-10	00604-01	1	Rubber valve	
1-11	00338-37	1	O-ring 50x2	
1-12	01110-11	1	Cylinder tube 46/154	
1-13	00575-01	1	Circlip	
1-14	01065-31	1	End cap 46/16	
1-15	00191-06	1	Sticker "ÖHLINS"	
1-16	00196-01	1	Sticker "Warning"	

Figure 2 - Dividing assy+Damping assy



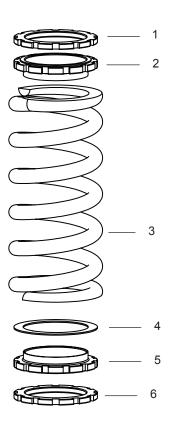
Pos	Part No	Pcs	Description	Notes
2-1	00382-01	1	Screw	
2-2	00338-01	1	O-ring 6.07x1.78	
2-3	01005-01	1	Piston diam 46	
2-4	00338-13	1	O-ring 36x5	
2-5	00541-01	1	Piston ring 46	
2-6	00539-01	1	Lock nut	
2-7	00578-01	2	Washer	
2-8	00519-07	1	Stop washer 12/20/2	
2-9	-	-	Reb. Shim	
2-10	00541-01	1	Piston ring 46	
2-11	01114-14	1	Piston 12/46	
2-12	-	-	Comp. shim	
2-13	00519-04	1	Stop washer 12/37/4	

Figure 3 - Seal head assy



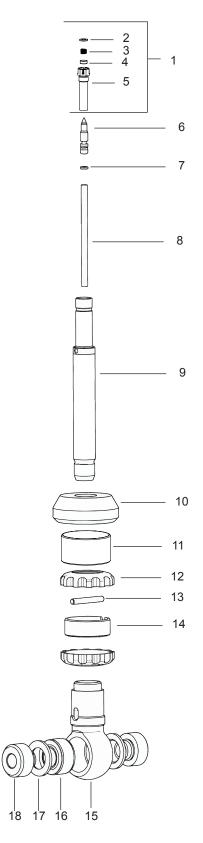
Pos	Part No	Pcs	Description	Notes
3-1	05129-09	1	Seal head assy	
3-2	03067-03	1	Stop rubber	
3-3	04752-03	1	Washer	
3-4	04717-03	1	Seal 16/26/5	
3-5	01032-23	1	Back-up ring	
3-6	04729-04	1	Shim 16.5/25.9/0.2	
3-7	05122-06	1	Seal head	
3-8	00338-46	1	O-ring 40.2x3	
3-9	01056-14	1	Bushing 16/18/10	
3-10	01031-02	1	Scraper 16	

Figure 4 - Spring assy



Pos	Part No	Pcs	Description	Notes
4-1	00532-01	1	Lock nut 52/73	
4-2	00531-01	1	Spring platform	
4-3	01095-54	1	Spring 57/190/170 N/mm	
4-4	00543-01	1	Washer 57/73/1	
4-5	01173-01	1	Spring seat	
4-6	01174-01	1	Lock nut M55x1.5/5	

Figure 5 - Shaft assy



Pos	Part No	Pcs	Description	Notes
5-1	05655-18	1	Shaft jet	
5-2	05167-01	1	Washer	
5-3	02215-01	1	Spring	
5-4	05402-06	1	Check valve	
5-5	05563-02	1	Valve bleed 3.2	
5-6	05655-04	1	Adjustment needle	
5-7	00338-14	1	O-ring 3.1x1.6	
5-8	00566-66	1	Adj. shaft 83.6/4.3	
5-9	05500-05	1	Shaft 16/143	
5-10	00563-03	1	Bump rubber	
5-11	01172-01	1	Sleeve	
5-12	01016-01	2	Seal rebound adjuster	
5-13	01030-01	1	Pin	
5-14	01128-01	1	Adjustment knob	
5-15	01054-03	1	End eye 16/53/20/26	
5-16	00536-13	1	Ball joint dia	
5-17	00534-01	2	Seal ball joint	
5-18	01218-16	2	Spacer	

Your Öhlins retailer:

Öhlins Racing AB Box 722 SE-194-27, Upplands Väsby Sweden

Phone: +46 (0)8 590 025 00 Fax: +46 (0)8 590 025 80 www.ohlins.com



www.ohlins.com